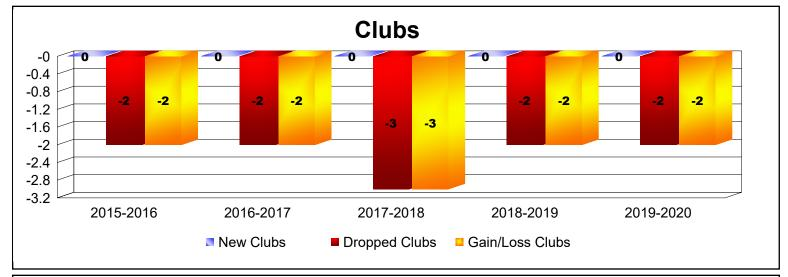
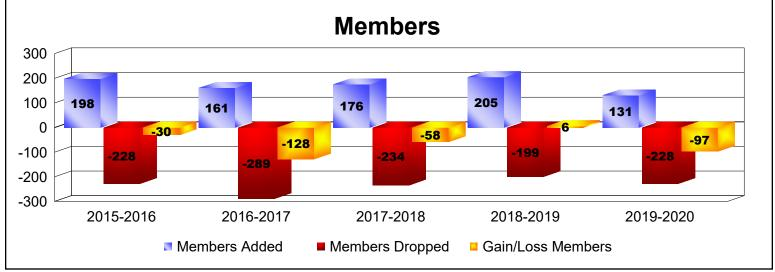
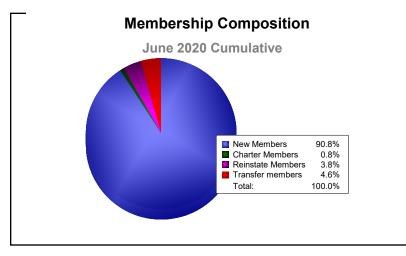
District 1 BK

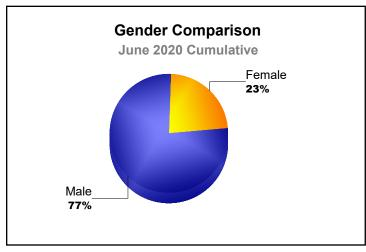
As of June 2020 Cumulative

Year	New Clubs	Dropped Clubs	Gain/ Loss Clubs	New Members	Charter Members	Reinstate Members	Transfer Members	Total Member Added	Total Members Dropped	Gain/ Loss Members
2015-2016	0	-2	-2	166	0	25	7	198	-228	-30
2016-2017	0	-2	-2	127	1	25	8	161	-289	-128
2017-2018	0	-3	-3	158	0	14	4	176	-234	-58
2018-2019	0	-2	-2	173	0	27	5	205	-199	6
2019-2020	0	-2	-2	119	1	5	6	131	-228	-97
Average	0	-2	-2	149	0	19	6	174	-236	-61









MBR0065 Page 1 of 1 7/7/2020 3:43:18AM